

# **DAILY SPICES REPORT**

12 Aug 2024

- JEERA
- DHANIYA
- TURMERIC



Kedia Stocks & Commodities Research Pvt. Ltd.



Research Advisory | White Labelling | Digital Marketing

### **Daily Spices Update**

#### 12 Aug 2024

#### **NCDEX Future Market Update**

Commodity	Expiry	Open	High	Low	Close	% Change
TURMERIC	18-Oct-24	16,400.00	16,466.00	16,310.00	16,396.00	-0.02
TURMERIC	20-Dec-24	0.00	0.00	0.00	17,026.00	-0.98
JEERA	20-Sep-24	26,215.00	26,700.00	26,045.00	26,120.00	0.33
JEERA	18-Oct-24	25,760.00	25,800.00	25,760.00	25,780.00	-2.90
DHANIYA	20-Sep-24	7,200.00	7,200.00	6,970.00	6,984.00	-0.34
DHANIYA	18-Oct-24	7,166.00	7,166.00	7,132.00	7,142.00	-0.06

#### Spot Market Update

Commodity	Place	Price	% Chg
Jeera	उंझा	26,285.45	-0.22
Jeera	जोधपुर	29,000.00	0
Dhaniya	गोंडल	7,094.70	-1.4
Dhaniya	कोटा	7,433.05	1.05
Turmeric (Unpolished)	निजामाबाद	15,389.65	0.32
Turmeric (Farmer Polished)	निजामाबाद	16,201.65	0.28

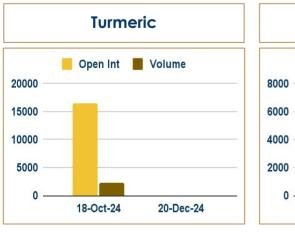
#### **Currency Market Update**

**KEDIA** ADVISORY

Currency	Country	Rates
USDINR	India	83.95
USDCNY	China	7.18
USDBDT	Bangladesh	117.53
USDHKD	Hongkong	7.80
USDMYR	Malaysia	4.44
USDAED	UAE	3.67
EURUSD	Europe	1.09

#### **Open Interest Snapshot**

Commodity	Expiry	% Change	% Oi Change	Oi Status
TURMERIC	18-Oct-24	-0.02	0.24	Fresh Selling
TURMERIC	20-Dec-24	-0.98	-100.00	Long Liquidation
JEERA	20-Sep-24	0.33	1.14	Fresh Buying
JEERA	18-Oct-24	-2.90	0.00	Long Liquidation
DHANIYA	20-Sep-24	-0.34	2.56	Fresh Selling
DHANIYA	18-Oct-24	-0.06	0.28	Fresh Selling



Disclaimer: http://bit.ly/2ziDavw





18-Oct-24



30000

20000

10000

0 -



18-Oct-24

Page No. 2

Jeera

📒 Open Int 📕 Volume

20-Sep-24

#### OI & Volume Chart

Dhaniya

📒 Open Int 📕 Volume

20-Sep-24

## Jeera 12 Aug 2024 KEDIA ADVISORY

#### **Technical Snapshot**



#### BUY JEERA SEP @ 26000 SL 25700 TGT 26400-26700. NCDEX

-340.00



#### **Observations**

Jeera trading range for the day is 25630-26950. Jeera gains amid robust domestic and export demand besides tight global supplies. China's cumin output soared to over 55-60 thousand tons from the previous 28-30 thousand tons. Turkey anticipates producing 12-15 thousand tons, while Afghanistan's output could double. In Unjha, a major spot market, the price ended at 26285.45 Rupees dropped by -0.22 percent.


#### **Trading Levels**

Commodity	Expiry	Close	R2	R1	PP	<b>S</b> 1	S2
JEERA	20-Sep-24	26,120.00	26950.00	26540.00	26290.00	25880.00	25630.00
JEERA	18-Oct-24	25,780.00	25820.00	25800.00	25780.00	25760.00	25740.00

#### Disclaimer: http://bit.ly/2ziDavw









### **KEDIA** ADVISORY

#### **Technical Snapshot**



#### BUY DHANIYA SEP @ 6950 SL 6850 TGT 7100-7200. NCDEX

#### Spread DHANIYA OCT-SEP

158.00

#### **Observations**

Dhaniya trading range for the day is 6822-7282.

Dhaniya prices dropped due to good arrivals in major markets.

Daily arrival of 40000 bags witnessed in Ramganj mandi and around 20000 to 30000 bags coming in Kota.

Traders are reporting decline in yield highlighting the challenges faced in coriander cultivation


In Gondal, a major spot market, the price ended at 7094.7 Rupees dropped by -1.4 percent.

#### **Trading Levels**

Commodity	Expiry	Close	R2	R1	PP	<b>S</b> 1	S2
DHANIYA	20-Sep-24	6,984.00	7282.00	7134.00	7052.00	6904.00	6822.00
DHANIYA	18-Oct-24	7,142.00	7180.00	7160.00	7146.00	7126.00	7112.00

#### Disclaimer: http://bit.ly/2ziDavw









Turmeric

## KEDIA ADVISORY

#### **Technical Snapshot**



#### BUY TURMERIC OCT @ 16300 SL 16000 TGT 16600-16800. NCDEX



ERIC DEC-OCT

630.00

#### **Observations**

Turmeric trading range for the day is 16234-16546.

Turmeric prices dropped amid news of increased sowing.

Turmeric sowing on the Erode line is reported to be double as compared to last year.

Turmeric was sown in about 3/3.25 lakh hectares in the country last year, which is estimated to increase to 3.75/4 lakh hectares this year.

In Nizamabad, a major spot market, the price ended at 16201.65 Rupees gained by 0.28 percent.


#### **Trading Levels**

Commodity	Expiry	Close	R2	R1	PP	<b>S</b> 1	<b>S2</b>
TURMERIC	18-Oct-24	16,396.00	16546.00	16470.00	16390.00	16314.00	16234.00
TURMERIC	20-Dec-24	17,026.00	5676.00	11352.00	5676.00	11352.00	5676.00

#### Disclaimer: http://bit.ly/2ziDavw

kediaadvisory.com





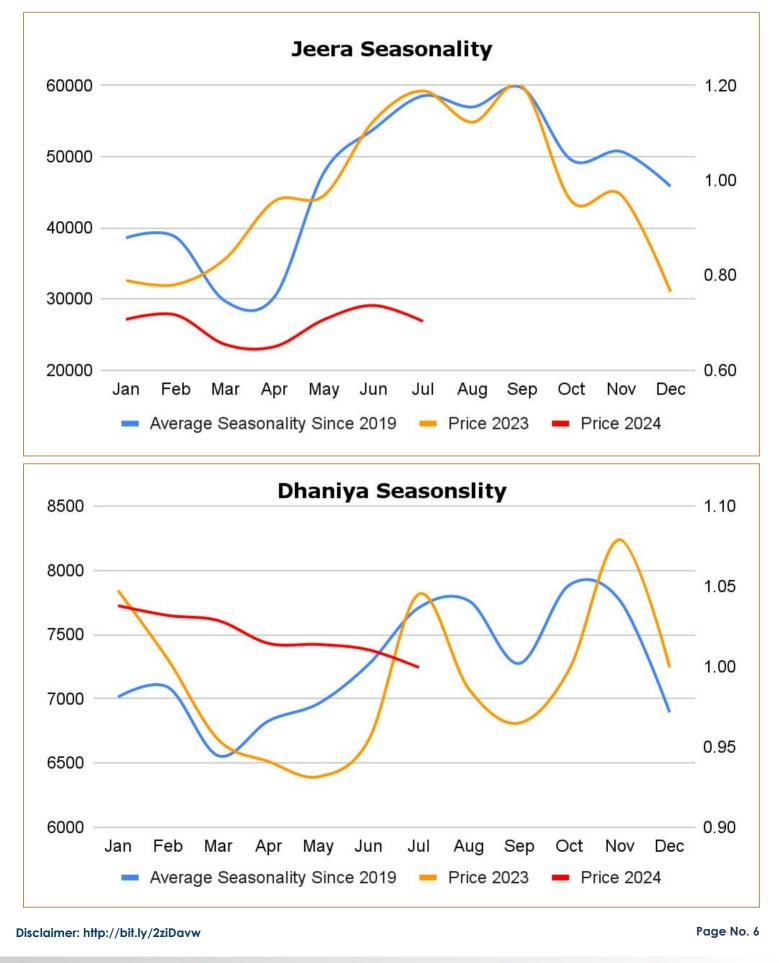




Seasonality

12 Aug 2024

## KEDIA ADVISORY



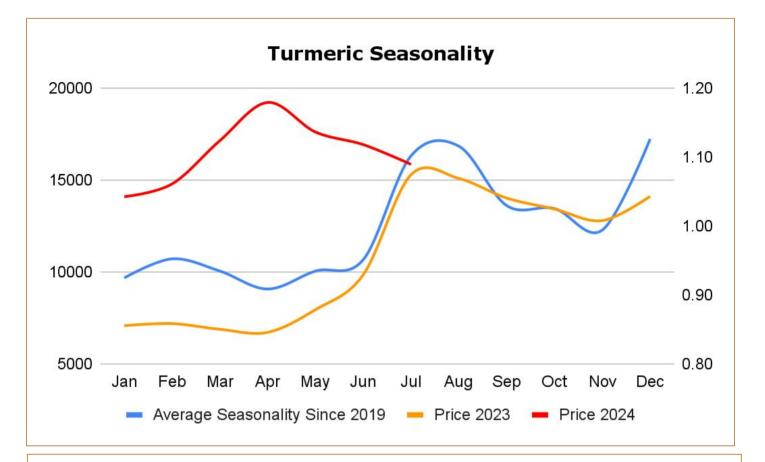
in @kediaadvisory

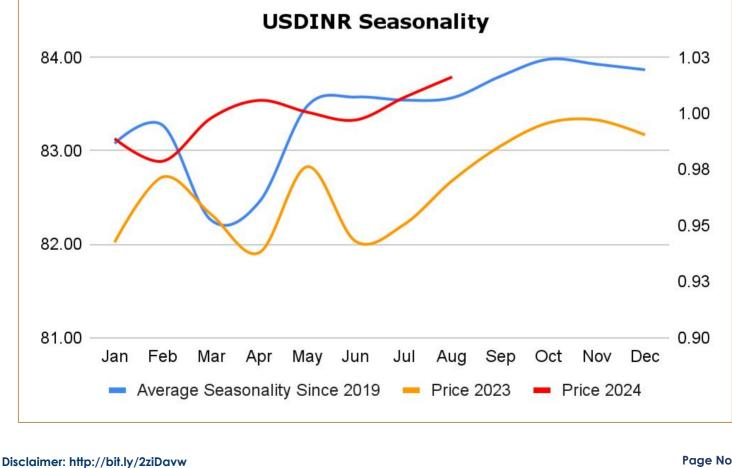
@kediaadvisory

/kediaadvisory

Seasonality 12 Aug 2024

## **KEDIA** ADVISORY





## **KEDIA** ADVISORY

#### This Report is prepared and distributed by Kedia Stocks & Commodities Research Pvt Ltd. Our SEBI REGISTRATION NUMBER - INH000006156. for information purposes only. The recommendations, if any, made herein are expressions of views and/or opinions and should not be deemed or construed to be neither advice for the purpose of purchase or sale through KSCRPL nor any solicitation or offering of any investment /trading opportunity. These information/opinions/ views are not meant to serve as a professional investment guide for the readers. No action is solicited based upon the information provided herein. Recipients of this Report should rely on information/data arising out of their own investigations. Readers are advised to seek independent professional advice and arrive at an informed trading/investment decision before executing any trades or making any investments. This Report has been prepared on the basis of publicly available information, internally developed data and other sources believed by KSCRPL to be reliable. KSCRPL or its directors, employees, affiliates or representatives do not assume any responsibility for or warrant the accuracy, completeness, adequacy and reliability of such information/opinions/ views. While due care has been taken to ensure that the disclosures and opinions given are fair and reasonable, none of the directors, employees, affiliates or representatives of KSCRPL shall be liable for any direct, indirect, special, incidental, consequential, punitive or exemplary damages, including lost profits arising in any way whatsoever from the information/opinions/views contained in this Report. The possession, circulation and/or distribution of this Report may be restricted or regulated in certain jurisdictions by appropriate laws. No action has been or will be taken by KSCRPL in any jurisdiction (other than India), where any action for such purpose (s) is required. Accordingly, this Report shall not be possessed, circulated and/ or distributed in any such country or jurisdiction unless such action is in compliance with all applicable laws and regulations of such country or jurisdiction. KSCRPL requires such a recipient to inform himself about and to observe any restrictions at his own expense, without any liability to KSCRPL. Any dispute arising out of this Report shall be subject to the exclusive jurisdiction of the Courts in India.

DISCLAIMER

201 Int 11 11 11

## KEDIA ADVISORY

## **KEDIA STOCKS & COMMODITIES RESEARCH PVT LTD**

Mumbai, India SEBI REGISTRATION NUMBER - INH000006156 For more details, please contact: +91 93234 06035 / 96195 51022 Email: info@kediaadvisory.com

Regd.Off.: 1, 2, 3 & 4, 1st Floor, Tulip Bldg, Flower Valley Complex, Khadakpada Circle, Kalyan-(W), Mumbai-421301